Program Record
Record #: 5013

Date: December 15, 2005 **Title:** Hydrogen Cost Goal

Item: \$2.00 - \$3.00/gge

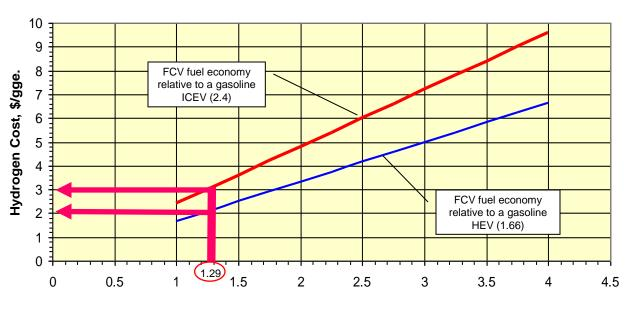
Originator: Roxanne Garland Approved by: JoAnn Milliken Date: December 21, 2005

Calculation



Model for Hydrogen Cost Goal

(Equivalent \$/mile for consumer)



Gasoline Price, Untaxed (\$/gallon)

Note: FCVs are assumed to be 1.66 times more efficient than gasoline HEVs (*The Hydrogen Economy: Opportunities, Costs, Barriers, and R&D Needs*, Committee on Alternatives and Strategies for Future Hydrogen Production and Use, National Research Council and National Academy of Engineering, 2004, p. 66) and 2.4 times more efficient than gasoline ICEVs (Ibid, p. 26). EIA projected gasoline price of \$1.29 in 2015 is based on the high "A" case (*Annual Energy Outlook 2005*, Energy Information Administration, January 2005).

Reference: Hydrogen Cost Goal

Don Gardner Fred Joseck

Presented to the FreedomCAR and Fuel Partnership Executive Steering Group

By the Fuel Pathways Integration Tech Team

April 19, 2005



Why Re-Examine the Hydrogen Cost Target?

- The current hydrogen cost target of \$1.50 / gge (untaxed, 2001\$) for 2010 was developed in 2002.
- Represented a snapshot in time based on distributed natural gas reforming
- Was not based on comparison to a competitive benchmark
- Timeframe is not consistent with the partnership's 2015 commercialization decision point

General Principles for Cost Goals



- Provide a "yardstick" for assessing technology performance
- Guide R&D programs by enabling prioritization and focusing of options
- Defined by comparison to evolved baseline or next-best technology
- Developed through a well defined, transparent process
- Reassessment based on major changes in technology or external drivers

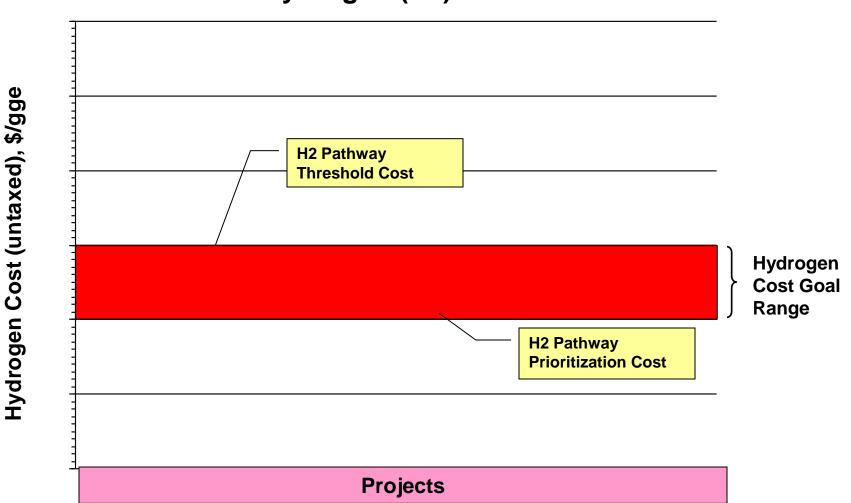


Application of Principles

- Goal is pathway independent
- Consumer fueling costs are equivalent or less on a cents per mile basis
- Evolved gasoline ICE and gasoline-electric hybrids are benchmarks
- R&D guidance provided in two forms
 - Evolved gasoline ICE defines a threshold hydrogen cost used to screen or eliminate options which can't show <u>ability</u> to meet target
 - Gasoline-electric hybrid defines a lower hydrogen cost used to prioritize projects for resource allocation



2015 Hydrogen (H2) Goals





Mechanics

H2 Cost (\$ / gge)

≤

(EIA Gasoline Price in 2015)

Fuel Economy H2FCV
Fuel Economy
Competitive Vehicle

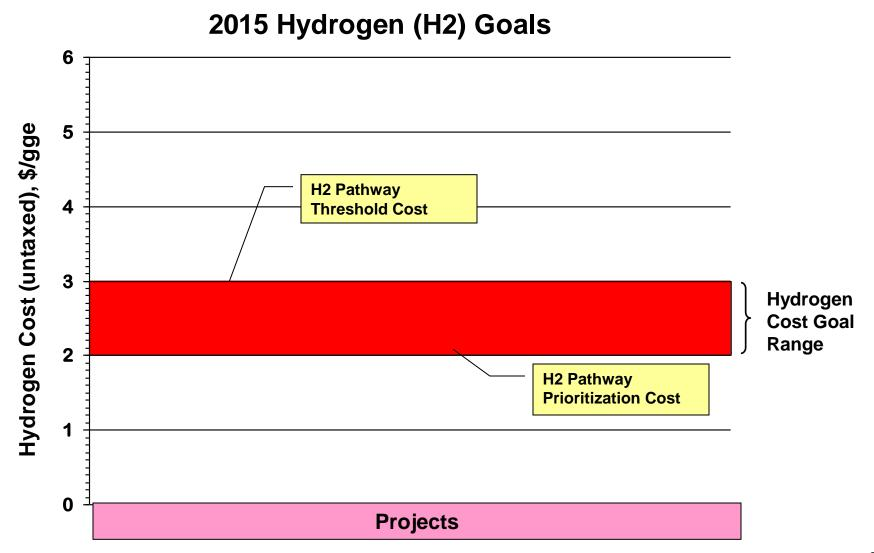
Input	Value	Source
Gasoline price projection	\$1.26 / gal	EIA Annual Energy Outlook, 2005
for 2015	(untaxed, 2005 \$)	
Ratio of FCV fuel economy	2.40	NRC H2 Economy Report
to evolved gasoline ICE		
Ratio of FCV fuel economy	1.66	NRC H2 Economy Report
to gasoline hybrid		

Results

Hydrogen Cost Goal Range = \$2.00 - 3.00/gge.

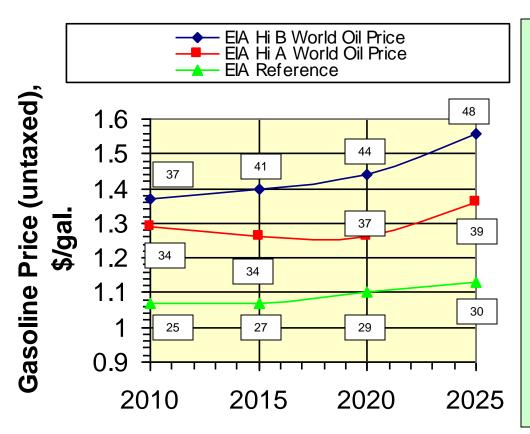
¹ Ratio of FCV fuel economy to competitive vehicle





Assumptions for Cost Model: EIA Gasoline Price (Untaxed) Projections Source: EIA Annual Energy Outlook 2005, p. 216





- Reference case not used; relatively and stable prices, little economic case for change
- "Hi A" case used; greater increase in future (2020-2025)
- "Hi B" case not used; too far from best projections (Reference case)
- EIA "Hi A" case => \$1.26/gal (untaxed, \$34/bbl)
- Note: Prices are in 2005 dollars
- The value in the box is the corresponding crude price in \$/bbl



Recommendation to ESG:

- The Hydrogen Cost Goal should be revised expressed as a range (untaxed in 2005\$)/gge for 2015.
 - The Hydrogen Threshold Cost of \$3.00 will be a guideline and one factor used to screen R&D projects
 - ❖ The Hydrogen Prioritization Cost of \$2.00 will be used as a guideline to prioritize the R&D projects (highest resource allocation).
- The Hydrogen Cost Goal should be reevaluated in the event there
 is a major change in technology, markets, and/or other external drivers.

Next Steps if Receive Approval:

- The Hydrogen Cost Goal will be changed in the Partnership Plan
- JOG will work on communications plan



Backup Slides

Summary of EIA Cases & Hydrogen Cost



EIA Case	2015 World Oil Price, \$/bbl	2015 Gasoline Price (untaxed), \$/gal.	Hydrogen Threshold Cost, \$/gge. (Gas ICEV)	Hydrogen Prioritization Cost, \$/gge. (Gas HEV)
High "B" World Oil Price	41	1.40	3.36	2.32
High "A" World Oil Price	34	1.26	3.02	2.09
Reference Case	27	1.07	2.57	1.78

The Hydrogen Threshold Cost is based on a Vehicle Fuel Efficiency Improvement Factor of 2.4 from the NAS.

The Lower Hydrogen Threshold Cost is based on a Vehicle Fuel Efficiency Improvement Factor of 1.66 from the NAS.

EIA Case Descriptions



EIA Reference Case

Baseline economic growth (3.1 percent per annum), world oil price falling to about \$25 per barrel by 2010 and rising to \$30.31 per barrel, and technology assumptions.

High A World Oil Price

Reference case assumptions except that the world oil prices are \$39.24 per barrel in 2025, compared with \$30.31 per barrel in the reference case.

High B World Oil Price

World oil prices remain high and are \$48.00 per barrel in 2025, compared with \$30.31 per barrel in the reference case.

Note:

The source of this information is the EIA Annual Energy Outlook 2005 on page 216.

Hydrogen Cost Goal Methodology



Fuel Economy
$$H_2FCV$$

$$= \le \frac{\text{EIA Gasoline}^2 \text{ Price}}{\text{Fuel Economy} \\ \text{Competitive Vehicle}}$$
2015



¹ Untaxed

² EIA Price is untaxed; able to reference

³ NRC fuel economy ratios cited; able to reference

Assumptions for Hydrogen Cost Method: Fuel Economy Ratios for Competitive Options¹



 1: Gasoline internal combustion engine (ICE) vehicle – no hybridization

• 2: Gasoline hybrid-electric vehicle (HEV)