Development of a Low-Cost, Durable Membrane and MEA for Stationary and Mobile Fuel Cell Applications

Scott Gaboury Atofina Chemicals, Inc. May, 2004

This presentation does not contain any proprietary or confidential information.



Project Safety

 Evaluation of safety practices is a mandatory part of developing our Standard Operating Procedure (SOP) documentation for any new procedure. Hydrogen and platinum handling have been particular points of discussion to help develop best practices.

• Findings of scheduled laboratory inspections, observations, and personal protective equipment (PPE) usage are reviewed regularly.

- Internal safety audits are a key part of safety our efforts, and new efforts in external audit programs offers an added level of review through Modern Safety Management being implemented at Atofina and Health and Safety Improvement Plans being implemented at Johnson Matthey
- Johnson Matthey and Atofina also participate in the Responsible Care Program to voluntarily raise safety standards above minimum requirements



Team

Atofina Chemicals, Inc.
 –Georgia Tech

•Johnson Matthey Fuel Cells, Inc.

•UTC Fuel Cells –University of Hawaii



Project Overview/Objectives

- To develop low-cost, high-durability membranes
 - Optimize chemistry & process
 - Validate scale up
- To develop MEAs based on these membranes
 - Optimize MEA for new membrane
 - Validate MEA performance
- To validate the MEA performance in single cells and in stacks





Atofina & Partners

\$2,240,564



\$5,771,351

Total

\$8,011,915

*FY-04, 05, 06



Technical Barriers and Targets

- DOE Technical Barriers for Fuel Cell Components

 O. Stack Material and Manufacturing Cost
 P. Durability
- DOE Technical Target for Fuel Cell Stack System for 2010
 - Cost \$35/kW
 - Durability 5000 hours



Approach

- Kynar® PVDF (Polyvinylidene fluoride) is very stable in highly corrosive environments, for example:
 - Acidic media (HF, HCI, HBr...)
 - Electrochemically stable (Lithium batteries...)
- The membrane consists of a blend of Kynar PVDF and a proprietary polyelectrolyte.
- This approach is highly tunable:
 - The type of Kynar used
 - The composition of the polyelectrolyte
 - The process to blend them
- As the chemistry of the membrane is very different from that of existing materials, the MEA will have to be redesigned accordingly.



Program Timeline

Task Name	1Q04	2Q04	3Q04	4Q04	1Q05	2Q05	3Q05	4Q05	1Q06	2Q06	3Q06	4Q06	1Q07	2Q07
Task 1. Membrane Development														
1.1 Membrane meets req. for MEA optimization					11/30									
1.2 Membrane slected						31								
1.3 Membrane pilot line operation						Ĭ	6/30							
Task 2. MEA Development	_													
2.1 Binder System Selected						2/28								
2.2 50 cm2 MEA meets requiremnts						• 4/2	29							
2.3 400 cm2 MEA meets requiremnts								9/30						
2.4 Select final MEA									11/30					
2.5 MEA delivery to UTCFC										31				
2.6 Pilot line operational											5/31			
Task 3. Cell & Stack Verification	_													
3.1 400 cm2 single cell meets requirements											5/31			
3.2 20-cell 400 cm2 stack meets requirments											● 7/3	31		
3.3 20-cell 400 cm2 stack completes 4000 hrs.														3/30



Georgia Tech: Technical Progress

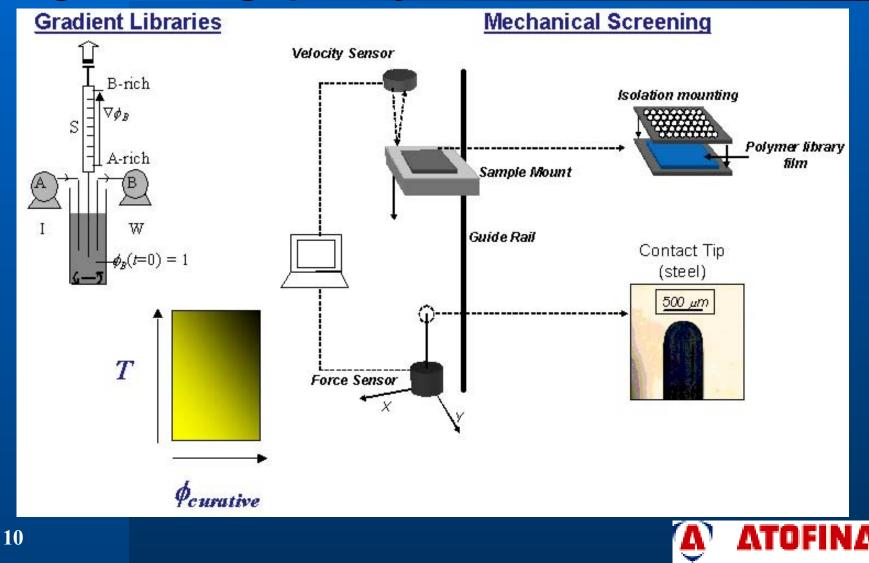
High-Throughput Screening:

- Designed 2 novel rapid screens
 - Water sorption preliminary data stage
 - Conductivity instrument construction stage
- Existing screens
 - Mechanical properties
 - Spectroscopy (FTIR, UV-Vis)
- Existing synthesis gradient libraries




Georgia Tech:

High-Throughput Synthesis & Mechanics



Georgia Tech: High-Throughput Conductivity



PXI-Based AC Signal Generator and Measurement



Atofina: Technical Progress

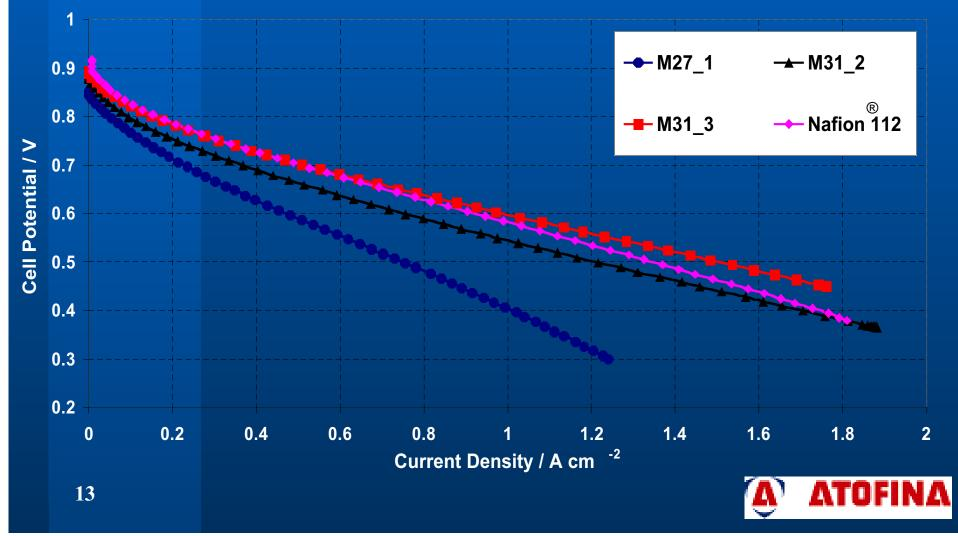
Membrane Development:

- Conductivity ~130mS/cm (70°C in water)
- Thin films possible: excellent areal resistance
- Good mechanical properties (creep, tear strength...)
- Water swelling behavior similar to PFSA
- MEA prepared using commercial E-TEK[®] electrodes
- Good polarization curves (H₂, O₂ & Air, 100% RH)
- 2000+ hour endurance test completed
- Lower conductivity at low relative humidities than PFSA

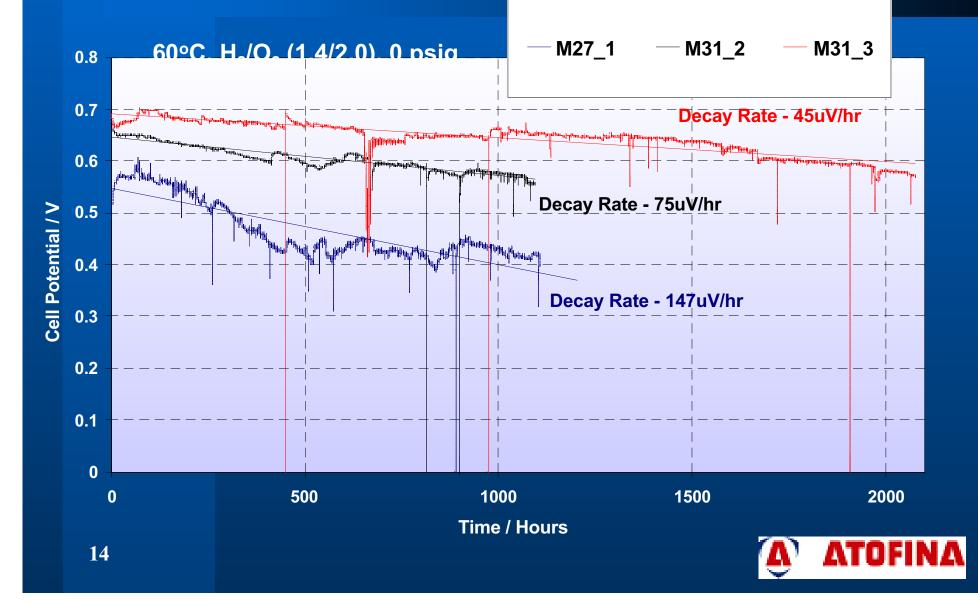


Atofina: Polarization Curves

60°C, H₂/O₂ (1.4/2.0), 0 psig



Atofina: Long Term Stability



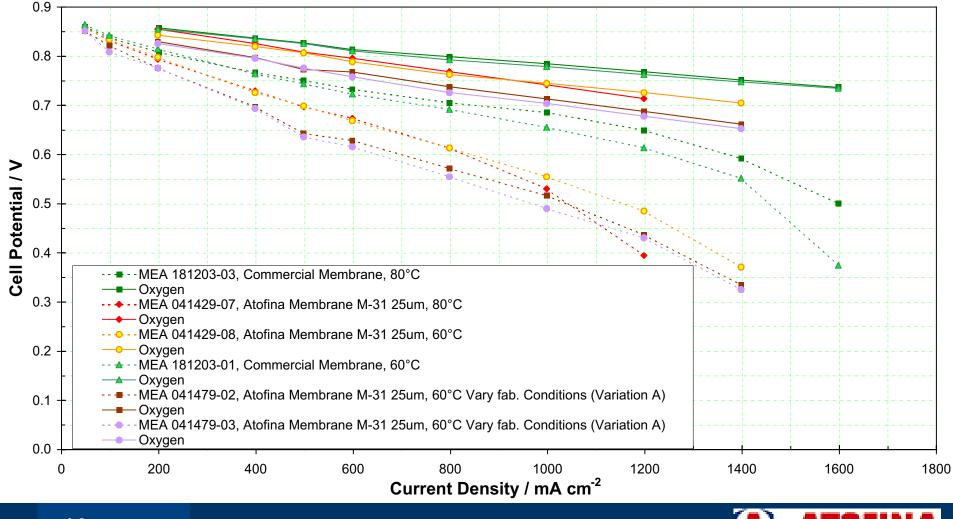
Johnson Matthey: Technical Progress

- MEA Optimization
 - JMFC-US test stand commissioned
 - Validation runs confirm consistent results with JMFC-UK
 - Cell temperature evaluation started (80°C & 60°C)
 - Similar performance at both temperatures
 - Less flooding at higher current density with lower temp.
 - 4x longer conditioning at lower temp.
 - First MEA variant made & tested with Atofina membrane
 - High OCV and H₂ permeation resistance observed
 - Lower electrochemical performance compared to standard MEA fabrication conditions
 - Significant drop in electrical resistance noted for most Atofina membrane based MEAs



Johnson Matthey: Temperature & Fabrication Modifications

Screener cell at 80°C/60°C, H₂/Air, O₂ at 100/100 kPa gauge, 1.5/2.0,10.0 Stoich., 100%Rha/100%Rhc.



16

Future Work

- Membrane development
 - Improve resistance to shorting
 - Kynar[®] chemistry
 - Polyelectrolyte chemistry
 - Improve water management
 - Continue long term testing
 - Process scale up

MEA optimization for Atofina membranes

- Evaluation of cell conditions (e.g. temperature, RH, pressure)
- Optimization of MEA fabrication to gain full membrane performance (e.g. fabrication parameters, GDL, catalyst)

