

Hydrogen Fuel Cell Vehicle & Infrastructure Demonstration Program Review

Ford Motor Company

Research & Advanced Engineering Greg Frenette June 10, 2008

This presentation does not contain any proprietary, confidential or otherwise restricted information



R&A - Research & Advanced Engineering

1







<section-header><list-item><list-item><list-item><list-item><list-item><list-item></list-item></list-item></list-item></list-item></list-item></list-item></section-header>	 Barriers Addressed Vehicles Storage Hydrogen Refueling Infrastructure Maintenance Training & Facilities Codes & Standards
Budget • \$88 mil project • DOE \$44 mil • Ford \$44 mil • FY07: \$8.0 mil • FY08: \$5.8 mil	 Partners BP America Ballard/AFCC States of California & Florida City of Taylor, MI SMUD, Progress Energy & NextEnergy



Program Extension



 In November of 2007, discussed the possibility of extending fleet operations beyond the program's 36 month plan

DOE agreed to extend operations:

- Increased quantity of operational data
- Better understanding of factors affecting fuel cell life
- Better understanding of end-of-life criteria
- Opportunity for operational data from alternative geographic areas
- Improved understanding of Next Generation Fuel Cell Propulsion Systems

 Finalizing Plans with fleets, suppliers and all participants to operate vehicles thru December, 2009





Vehicle Project Objectives



To gain FCV operational data in differing climate conditions to direct and augment future design efforts

Since Last Review

- Continue Phase I Vehicle Operation
- Report operational data
- Maintain fleet
- Survey customers
- Investigate updated concept vehicles and demonstration





Infrastructure Project Objectives



- Provide safe, reliable user friendly hydrogen infrastructure
- Install technology to meet cost targets
- Test a variety of hydrogen delivery options





Vehicle Approach has not changed





Two demonstration components

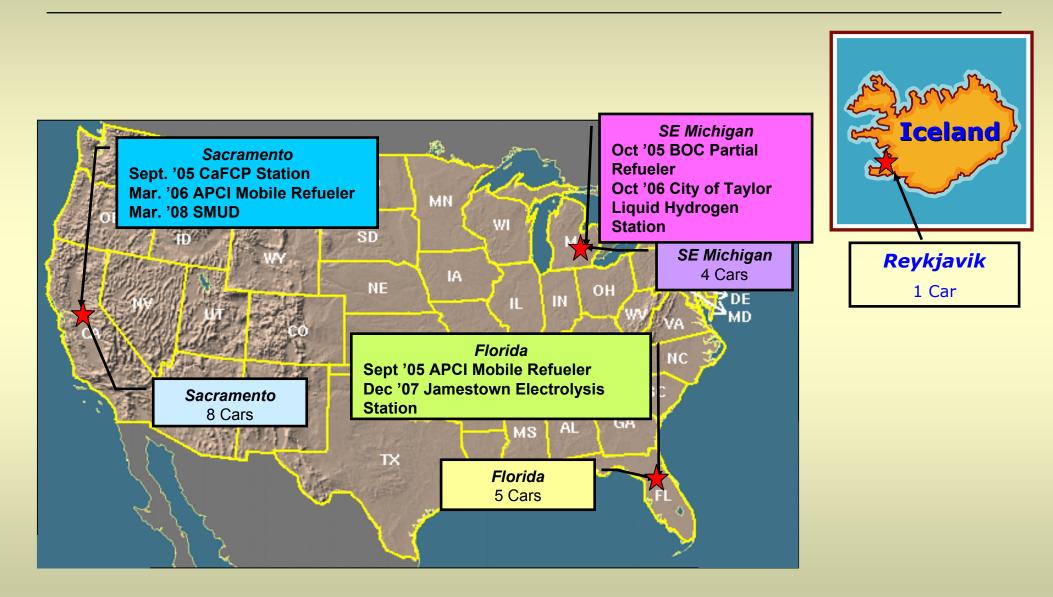
- Phase 1: developed technology installed in contemporary vehicles for real world use
- Phase 2: controlled in-house demonstration of extended range, durability, hydrogen pressure and operating temperature
- Fleet vehicles in differing geographic/climatic regions
 Added fourth geographic region
- Automated data collection methodologies for effective data analysis





2008 Phase I Deployments:

Reassignments within and outside of geographic regions











Technical Accomplishments/ Progress/Results

Phase I Fleet

- Fleet operations continue with vehicle up-times above targets
- Below targets for mileage accumulation, but improving
- No safety incidents



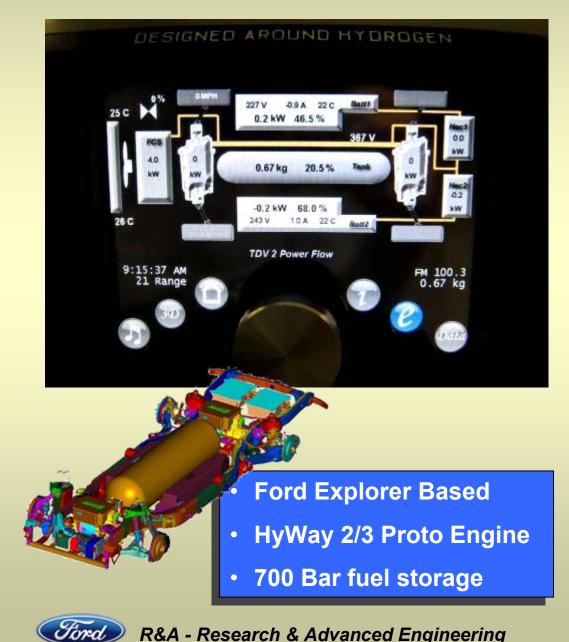




Technical Accomplishments

Phase II Ford Controlled

Engineering Prototype Vehicles



Work continues on validation of HyWay 2/3 generation fuel cell technology

Validating 700 bar storage systems

10

HyWay 2/3 Fuel Cell Technology

As Part of the ongoing Phase II Technology Demonstrator program:

- Successfully demonstrated Ford internal lifetime requirement for stack module during stack level testing.
- Performed a successful stack level lifetime test with out any incidents
- Successfully demonstrated Fuel Cell System Start-up capability from sub-freezing conditions
- Successfully demonstrated Fuel Cell beginning of life continuous power requirements
- Successfully demonstrated Fuel Cell Peak Power Boost capability







700 bar Fuel System in Phase 1 vehicle.

- completed dynamometer performance comparison tests
- conducted abbreviated rough road durability cycles
- accumulated over significant real world customer miles at 700 bar capacity
- accomplished numerous 700 bar fueling events at a customer simulated station
- successfully operated without faults related to hydrogen leakage or on-road performance





Flexible Series Hybrid



The HySeries powertrain with a fuel cell APU continues to operate

> gained additional experience and insight with fuel cell auxiliary power unit application





Redefining Next Vehicles & Powertains

Working towards a nearterm vehicle application that provides commercial opportunities • Curbside delivery • Taxi • People mover HyWay 2/3 technology for improved functionality/durability and HyWay 4 technology aimed at significant cost reduction


A re-definition of possible powertrain and vehicle configurations is underway





Vehicle Lessons Learned

- Hydrogen Fuel storage packaging continues to be a significant challenge
- In a hybrid drivetrain configuration, stack life exceeds expectations
- Over time, operator satisfaction with the vehicle operation and driveability has remained high
 - Current fleets want to continue using their vehicles
- Economic viability remains uncertain







Infrastructure Approach





Phase One

 Install Mobile Refuelers
 Install H2 Delivered
 Stations

 Phase Two
 Install On-site H2 Production
 Install 700 bar

Station Locations
Orlando, Florida
Sacramento, CA
Taylor, MI
Dearborn, MI





1
4

California	Open	Planned	Decom- mission
Sacramento Mobile Refueler	Oct 2005		Jun 2008
SMUD	Mar 2008		Dec 2009
Florida			
Jamestown Mobile Refueler	Sep 2005		Jan 2008
Jamestown Stationary Site w/electrolyzer	Apr 2007		Dec 2009
Michigan			
City of Taylor Temporary Station	Oct 2005		Jan 2007
City of Taylor Stationary Site (Liquid delivery)	Oct 2006		Dec 2009
Dearborn (700 bar) (liquid delivery)		June 2008	Dec 2009



Technical Accomplishments

	🎢 Taylor, MI	Jamestown, FL	SMUD, CA
Opened	Oct 2006	Apr 2007	Mar 2008
Technology	Liquid Delivered	Electrolysis	Electrolysis
Service Pressure	6600 psig	6600 psig	6600 psig
Total Capacity	2149 kgs/	24 kgs/day	24 kgs/day
Fill Types	Wireless RF	Wireless RF	Wireless RF
	Wired Comm	Wired Comm	Wired Comm
	Non-Comm	Non-Comm	Non-Comm
Safety Training	40 emergency responders/ 25 fleet operators	90 emergency responders/ 60 fleet operators	200 emergency responders/ fleet operators
Data Collection	Obtaining fueling data from vehicles	On-site electronic data collection	On-site electronic data collection










R&A - Research & Advanced Engineering



SMUD Station Opened March 2008





Infrastructure Safety Implementation

Approach has not changed

Hydrogen for Transport remains committed to no accidents, no harm to people, no damage to the environment

Project Management

- •Managerial Gate Approvals
- •Management of Change
- •Pre-Construction Safety Induction for Contractors and Suppliers (Injury and Incident Free training)
- •Advanced Safety Audits
- •Integrity Management Standard

Adherence to relevant safety codes

Collaborative system safety assessments, **reviews and plans**

- •HAZID / QRA
- •HAZOP
- •pHSSEr approach
- •BP-Global Alliance safety training for contractor and supplier
- •Emergency Response Plan

H2 Safety Training

- Contractors
- •Fleet operators
- Station operators
- •Emergency Responders

No Serious Safety Related Incidents in Program





Infrastructure Lessons Learned

Experience in the last year has reinforced the lessons learned in the opening of previous fueling stations

Station Loading

- Difficult to justify multi-million dollar stations in program. Load is too small.
- DOE and industry should work together to guarantee substantial station loading

Limited Supply Base

- Results in high cost of equipment
- Small suppliers can add complexity and significant cost

Permitting

- distributed production stations may be too large for most urban area retail sites
- Permitting hydrogen at retail stations is very challenging

Developing Codes & Standards

- Emerging safety codes add cost and time
- New ASTM test methods must be developed





Infrastructure Critical Issues

Critical Issues in the Infrastructure remain the same

- Cost of equipment
- Station loading
- Suppliers
- Assessment of 700 bar dispensing safety





Future Work: 2008 Work Plan



Upcoming Events:

- Continue Phase I vehicle operation
 - Complete all requirements to keep the fleet operating through the end of 2009
- Evaluate 700 Bar Vehicle Performance
- Complete 2nd Phase II Designed Around Hydrogen Concept Vehicle
 - Redefine Phase II vehicle configurations
- Operate Orlando, City of Taylor and SMUD Stations
- Complete Dearborn 700 bar station- June 2008















Vehicles: Program remains on track, Phase I vehicles performing well. Operation to be extended through 2009 Phase II: existing vehicles performing very well and proving viability of concept. Remaining Phase II vehicles require redefinition. Infrastructure 2006 began evaluation of liquid hydrogen station 2007 began operations of distributed electrolysis production station. 2008 installed and operating renewable hydrogen station. • 2008 will complete 700 bar station.







Research and Advanced Engineering





R&A - Research & Advanced Engineering