


H2A Delivery Components Model



Dr. Olga Sozinova National Renewable Energy Laboratory

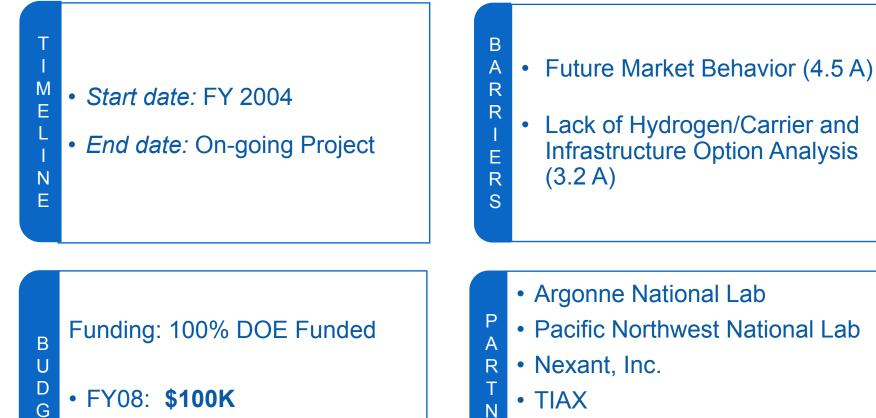
2009 Hydrogen Program Annual Merit Review

May 21, 2009

Project ID # PD_31_Sozinova

NREL is a national laboratory of the U.S. Department of Energy Office of Energy Efficiency and Renewable Energy operated by the Alliance for Sustainable Energy, LLC THIS PRESENTATION DOES NOT CONTAIN ANY PROPRIETARY, CONFIDENTIAL OR OTHERWISE RESTRICTED INFORMATION

Overview



• FY09: \$200K

- TIAX
- GTI

Е

R

S

- Chevron
- Air Liquide

G Е

Т

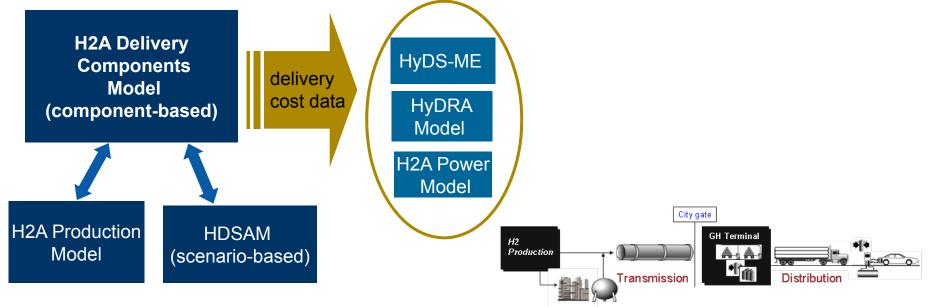
Relevance: Components Model Overview

H2A Delivery Components Model provides costs for hydrogen delivery components

- includes 20 delivery components
- Excel based (availability to public)
- flexible
- can be used to provide inputs for spatially and temporally detailed models

Pure GH2 Truck Terminal - LH2									
				COL OR CODING					
				COLORCOOMS	- Calculated Cells (do not that	trademost and			
This tab models a pure GH2 truck delivery scenario terminal which is colocated with a					Inget Required, laget Used in Revenue Calculation Inget Required via Pub Cover Mean				
reduction facility. The terminal includes lipid hydrogen storage (and associated anothing equipment) to handle the surrenes aurup and plater durage. The hydrogen from he production facility, or surmore surgeplant eclage storage, is compressed and loaded only compressed quarticular, OrADMAYS 5 (INFSAM)									
			Optional Input: Input NOT Used in Revenue Calculation Induce antina Calls						
and compression gas a nector, is written at a	a sources								
Unless noted otherwise, data source http://www.hydrogen.energy.gov/sys		000000000000000000000000000000000000000	rdrogen Deliver,	infrastructure Ar	nalysis Models and Conve	itional Pathway O	ptions Analysis Res	uits "	
				http://www.hydrogrania/sis.html - Okk	en.energy.go-Jaystama_				Pure GIQ Tr
Calculation Outputs (De sure ALL data is ente	red before checking)			and held to select th	wicel.				Pare GR2 11
				Components					On Site Carry (MJ / MJ / C
Results	Compressor	Ligaefier	LH2 Plane	Evaporator	LHQ Storage	GH2 Storage	Remainder of Terminal	Total	1.045
Pare GH2 Truck Terminal - LHC Pronton of the Delivered	1175	-	#1045-	10.67	84.55	HUN:	*****	41.000	
Real Leveland Hydrogen Cost (8(2)05)4 g of Hydrogen) Cast al Cost Constitution to the Tentional Portion of the			+1195	and the second s	-111			1170	
Delivered Field Leveloed Hydrogen Crist (802005)Ap of									
Multi (gen)	81.765	81475	#5.536	80.020	41.04	40.00	83.045	82.02	
DeepgilFeel Combusion to the Ternand Portion of the Delivered Read Lowelined High open Cost (#2005)Ap.of				1.1.1.1			11.000		
Helicoper)	1000	BURG .	8100	10.000	1000	10.000	#1000	\$1.000	
Other Cost Contribution to the Tantakal Portion of the	Sector Maria		1000	100	120.4	1000	1 100 M	10010123-025	
Delivered Field Leveloyd Hydrogen Cost (8(2005)4 g of									
Hydrogeni Mara filiniana hili anthifan	#1.141 #1.5%	#5272- 895.8%	80m	10.00	10.00	#1.05x	#1012	#1.004 97.01	
Mary Editioning InC codMC w) Spriner, Energy Lice (MUR g of HC cod)	21	24						14	
System Deergy Efficiency, DW21, H2 out/HC n +			100						
Energy#Los (Jos)				-				100	
apader Dectrical Cherge Officiency (%)		1 14		7.4		1.0		6,01	
Feel Alter Tax PPI (11)		1.0	1.00	1.0	-			N1.	
Led Area (m ²)		-		+		-		1278	
THE FILE AFRE NO CONTOPIC PRESENT ON THES SH									
Pare GH2 Truck Terminal - UH2 Design Input									
	Yahat	Comments		Data Source	Information	-			
for age Termina Contract (Egiting)					Please select pro or no from the pull-down to the right of the subse cell. If pro entered,				

Relation to Other Models



Relevance: Objectives

Project Objectives

- Update and maintain the Components Model
- Support other models and analysis that include delivery costs
- Expand Components Model by designing new components



"<u>Activities</u>: Development of the H2A Delivery Components and Scenario Models, MYPP, 2007, p. 3.2-9"

"<u>Analysis:</u> Comprehensive cost and environmental analyses for all delivery options as function of demand, MYPP, 2007, p. 3.2-9"

Outputs

"D3. Output to System Analysis and System Integration: Hydrogen delivery infrastructure analysis results, MYPP, 2007, p. 3.2-29"

Hydrogen, Fuel Cells & Infrastructure Technologies Program Multi-Year Research, Development and Demonstration Plan

12

vable Energy

Relevance

To Hydrogen Program and Barriers, Targets, and Milestones

Hydrogen Delivery Program

"Hydrogen must be transported from the point of production to the point of use... Due to its relatively low volumetric energy density, transportation, storage, and dispensing at the point of use can be one of the significant cost and energy inefficiencies associated with using hydrogen as an energy carrier" (p. 3.2-1)

Barrier 4.5 A: Future Market Behavior

"Understanding the behavior and drivers of the fuel and vehicle markets is necessary to determine the long-term applications." (p. 4-11)

Barrier 3.2 A: Lack of Hydrogen/Carrier and Infrastructure Option Analysis

"Additional analysis is needed to better understand the advantages and disadvantages of the various possible approaches." (p. 3.2-18)

• Milestone 12

"By 2017, reduce the cost of hydrogen delivery from the point of production to the point of use at refueling sites to < \$1/gge" (p. 3.2-26)

Approach

• Collaborate to improve the model

(addressing barrier 4.5 A)

- Analyze various delivery scenarios to identify least-cost pathways. The parameters to vary:
 - choice of a pathway
 - distance
 - demand
 - refueling station size
 - geographic location and resource availability

(addressing Barrier 3.2 A)

Explore new delivery options

Objective: Update and Maintain

- Reviewed The Components Model v. 2.0
- Developed Short Guide to the Delivery Components

Objective: Support Other Models & Analysis

- Created delivery costs database for use in HyDS-ME
- Enhanced capability of HDSAM and the Components model: automation codes for multiple runs
- Calculated delivery costs for short-distance, urban delivery scenarios
- Created first draft of the Refueling Station Tab for the H2A Production Model for forecourt cases

Objective: Expand Model

 Designed 6 new (pilot) rail delivery components for the Delivery Components Model

Output

- 3 Reports and 1 NHA poster presentation

H2A Components Model Update and Maintenance

- Review and Debugging
 - reviewed v. 2.0
 - fixed errors
 - sent Review Report to DOE
- Model Update (on-going effort)
 - GREET Data
 - Feedstock & Utility Prices

Support Other Models

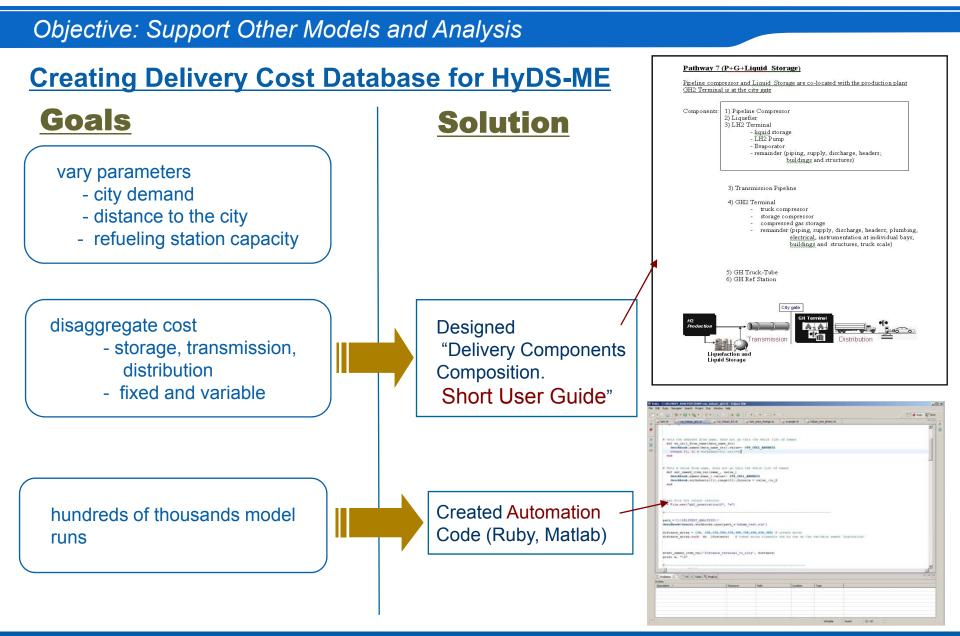
- H2A Production Model
 - designed first draft of the Refueling Station Tab for the H2A Production Model (forecourt cases)

List of Corrections to the H2A Components Model TRUCK-GH2 DELIVERY B32 - toggle button. Change color to orange. B71 - formula includes B46 "Time for Loading H2 into Trailer" can be empty if the user input in cell 31 is "no" B46 should be substituted to B62 instead, where time is calculated dependent on the answer in the cell 31. B53 – "Type of Diesel" – designed as a drop-down menu button, but currently has only one choice of diesel type : "Conventional Diesel". B126 - "Fuel Cost" has to reflect the cost of fuel chosen in B53. The formula in this currently locked in "Diesel (retail)". B18 – "System Energy Use". Again, the formula uses fuel type and currently is locked in "Diesel". It's not consistent with the menu cell B53 ("choose the fuel type"). E14 - "On-site Energy Use". The Formula includes LHV and density for the liquid hydrogen instead of gaseous H2 (D49 and F49 from "Physical Property" Table). It should be substituted to D48 and F48, respectively (values for gaseous H2). Comment: Is there a reason in calculating H2 cost as a Trailer related cost and Truck related cost separately? Doing so overcomplicates the input. For example, all taxes. O&M costs, insurance are applied as fractions toward these components. It's not obvious how to estimate right away what fraction of taxes related, say to the truck, needs to be in the input. According to the cited in the GUIDE "Manual for the economic evaluation of Energy Efficiency and Renewable Energy Technologies" (Short et al., NREL 1995) we can do the following instead: FCR=CRF*(1-Tractor Cost*Tax rate*PV of tractor depreciation - Trailer Cost*Tax Rate *PV of trailer depreciation) +Property Taxes +Insurance Cost H2 Cost=(Initial Capital Investment + Replacement Costs)*FCR+O&M Amount of H2 delivered This way we can eliminate at least a dozen of user inputs (fractions of taxes, insurance and O&M costs related to different components), which is guite hard to estimate right upfront. COMPRESSED GH2 STORAGE B74 Single Vessel Capacity Volume=pi*d2 *L - pi*d3 . . 12 . Where pi*d3/12 ~ 0.083 D^3, and is a volume of half a sphere . Tube volume is a cylinder volume - 2*volume of highlighted space volume of highlighted space= volume of the box (dA3)-volume of the sphere (pi^3/6)=

= (6-pi)*d^3/6 ~ 0.48* d^3

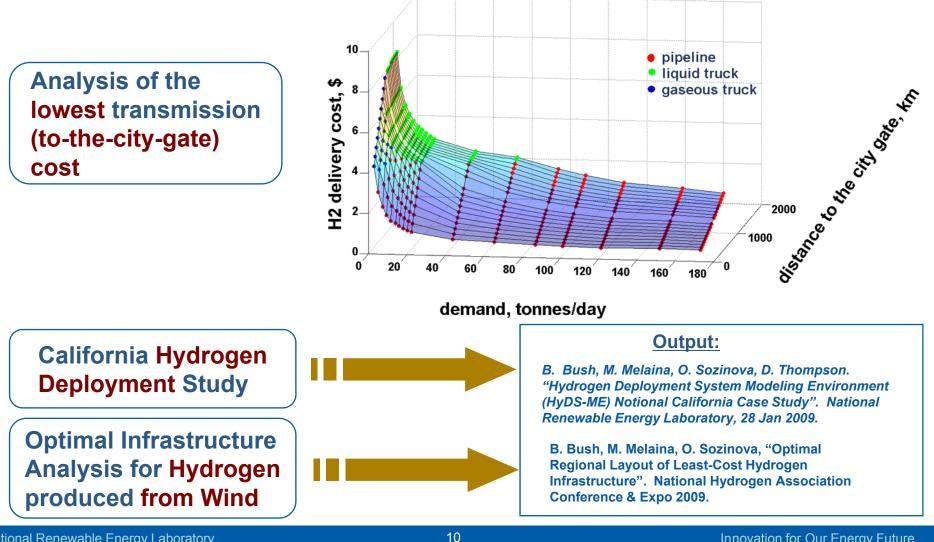
Milestone	Title	Date	Status
FY2009 – 2.7.1	Finalizing the changes to the delivery component model in collaboration with ANL	December 2008	Complete

Example: Page from the Review Report



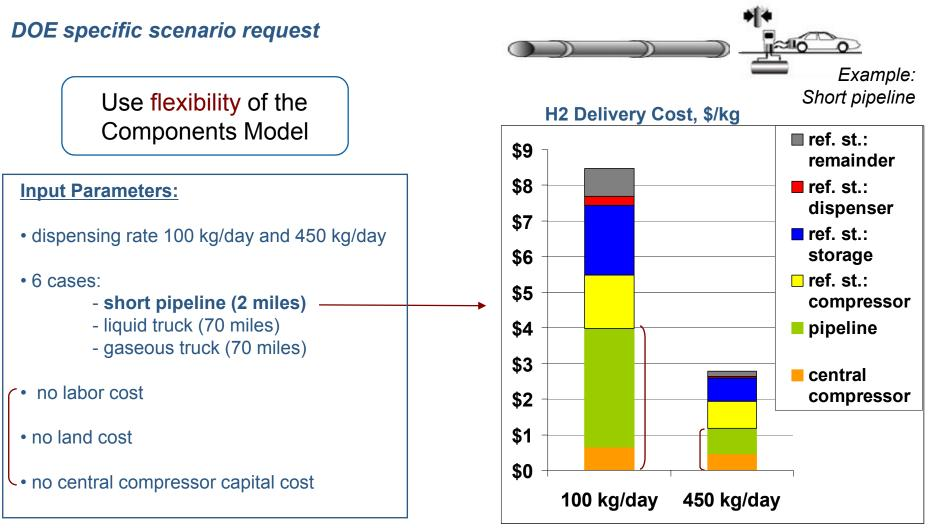
Objective: Support Other Models and Analysis

Analysis performed with the help of the Delivery Cost Database



Objective: Support Other Analysis

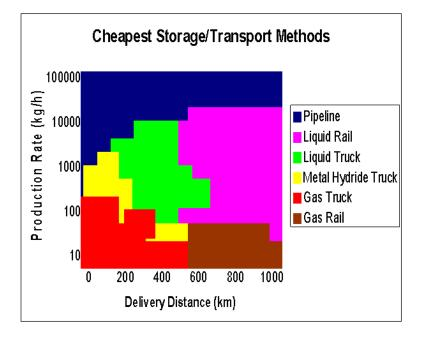
Calculating short-distance urban scenarios



Objective: Expand Components Model

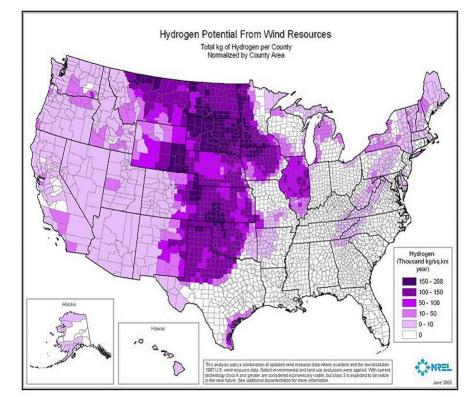
Interest in Rail Delivery

 Previous study by Amos (1998) identified rail delivery as a least-cost option for a significant range of volumes and distances



Wind study: long distances from the wind site (e.i., Midwest) to the East Coast large demands (e.i., New York)

- rail and pipeline appear to be the most prevalent low-cost options for long distances and large demands



Innovation for Our Energy Future

Objective: Expand Components Model

Design of Hydrogen Rail Delivery (Pilot Version)

The H2A Components model framework has been used to develop 6 new components :

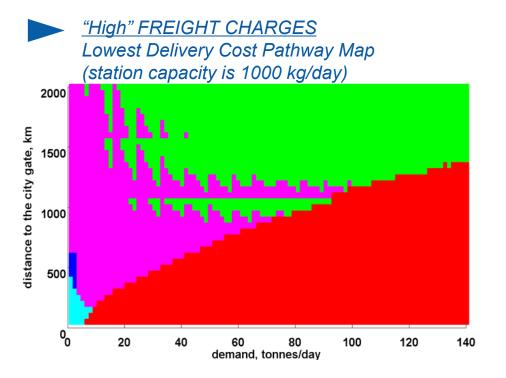
- Production Terminal (Gaseous and Liquid)
- Rail Delivery (rail cars and rail tankers)
- City-Gate Terminal (Gaseous and Liquid)



Innovation for Our Energy Future

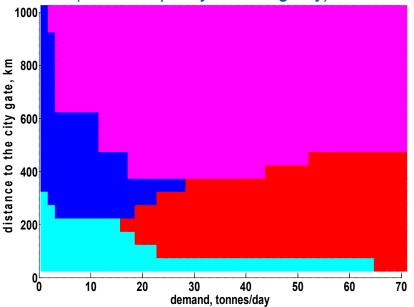
Objective: Expand Components Model

Examples of scenarios where rail may prove to be the lowest-cost delivery option



GH2 Truck
LH2 Truck
Pipeline
LH2 Rail
GH2 Rail

 <u>"Low" FREIGHT CHARGES</u> Lowest Delivery Cost Pathway Map (station capacity is 100 kg/day)



*The costs do not include refueling station cost

** Distribution transport from the Gaseous He City Gate Terminal – by Gaseous H2 Truck

***Distribution transport from the Liquid H2 City Gate Terminal – by Liquid H2 Truck

Objective: Expand Components Model

INPUT:

City Demand=140 tonnes/day

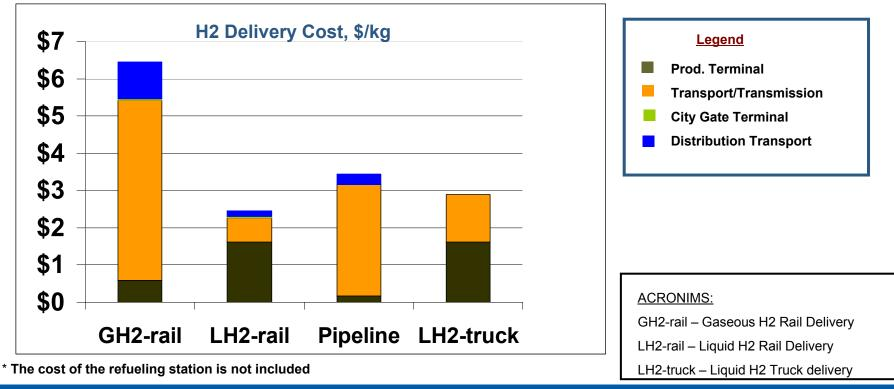
Distance to the city=2000 km

Distance within the city=21 km

Ref. Station size = 1000 kg/day

Comparative Components Cost

for rail and other delivery options



Collaborations

Marianne Mintz - ANL (Delivery Analysis)

Amgad Elgowainy – ANL (HDSAM)

Brian Bush - NREL (HyDS-ME)

Daryl Brown - PNNL (Model Review)

Darlene Steward – NREL (H2A Production Model)

Mike Penev – NREL (H2A Power Model)

Proposed Future Work

- Components Model Maintenance and Update
 - Add high pressure (700 bar) refueling station
 - Dispensing from cascade or booster compressor
 - Cryo-compressed pumps
- Support Other Models and Analysis
 - Expand delivery costs database for HyDS-ME (add rail delivery costs)
 - Develop delivery database for the use in HyDRA
 - Update and improve Refueling Station for H2A Production Model
 - Continue support DOE on specific delivery cost requests
 - Design delivery options for CHHP system (H2A Power Model)

Expand Components Model

- Continue developing rail components
- Perform analysis on rail delivery to find the least-cost scenarios

Summary

- Relevance
 - Identify options to reduce hydrogen delivery costs
- Approach
 - Conduct techno-economic analysis of specific delivery pathway components
- Accomplishments
 - Reviewed H2A Delivery Components Model v 2.0
 - Maintained and updated the Components Model
 - Created Delivery Costs Database for use in HyDS-ME
 - Identified least-cost hydrogen delivery options to the city gate
 - Designed six new (pilot) rail delivery components

Collaborations

 Partnerships with ANL, PNNL, Nexant, TIAX, and active collaboration with the H2A Production Model, H2A Power Model, HDSAM and HyDS-ME teams

Future Work

- Update H2A Delivery Components Model with the high pressure cryo-compressed refueling station
- Improve Delivery Cost Database for HyDS-ME and HyDRA
- Complete Design of Rail Delivery Components
- Continue to support DOE on specific scenarios analyses
- Design delivery options for CHHP systems