





U.S. ARMY COMBAT CAPABILITIES DEVELOPMENT COMMAND

Ground Vehicle Systems Center Fuel Cell Update

Kevin Centeck

Fuel Cell Technologies, Ground Vehicle Power & Mobility

Ground Vehicle Systems Center

DISTRIBUTION A. Approved for public release; distribution unlimited

APPROVED FOR PUBLIC RELEASE





- CCDC GVSC Fuel Cell Technologies Team
 - Description and Brief Project Summary
- Ongoing Project Status
- Fuel Cell Laboratory
- Hydrogen Tank Ballistic Test Data
- Logistics Impact
- Hydrogen Liquefaction
- Cryo-compressed Hydrogen
- Summary



GROUND VEHICLE SYSTEMS CENTER FUEL CELL TECHNOLOGIES TEAM



Fuel Cell Technologies Team's Mission

 Explore and evaluate fuel cell power generation technologies and their support equipment that enable tactical advantages for ground vehicle systems.

Fuel Cell Technologies Team Overview

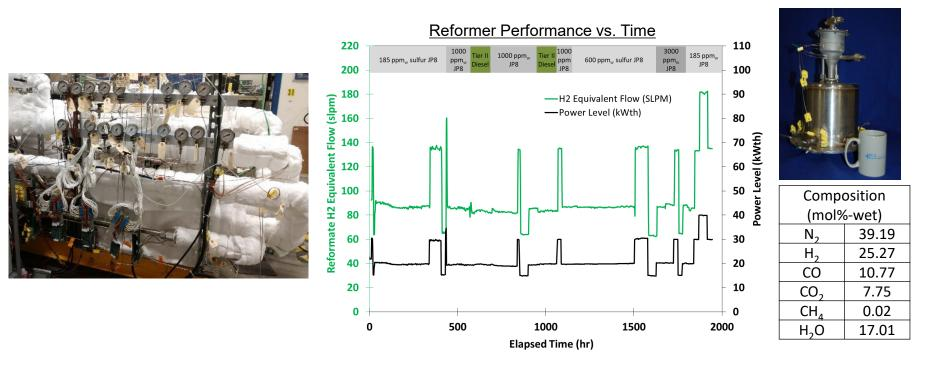
- □ Recent and Ongoing projects
 - □ Solid Oxide Fuel Cell (SOFC) + JP-8 Reformation Auxiliary Power Unit
 - □ Fuel Cell All Terrain Transport (FCATT, Hydrogen based)
 - General Motors Colorado ZH2 & SURUS
 - Tactical Hydrogen Operational Refueler (THOR) and JP-8 reformation systems
 - GM Hydrogen Ecosystem (Silverado ZH2 + Hydrogen Generation Capability)
- □ Expertise focused on SYSTEM level development, test, and demonstration. Some limited independent research and development at lowest levels.

DISCLAIMER

Reference herein to any specific commercial company, product, process, or service by trade name, trademark, manufacturer, or otherwise, does not necessarily constitute or imply its endorsement, recommendation, or favoring by the United States Government or the Department of the Army (DoA). The opinions of the authors expressed herein do not necessarily state or reflect those of the United States Government or the DoA, and shall not be used for advertising or product endorsement purposes.



OSD OPERATIONAL ENERGY CAPABILITY



- 2000-hour durability test completed with JP-8 containing from 185ppm to 3000 ppm Sulfur as well as Tier II Diesel with over 30 thermal cycles
- High fuel conversion (99.9%) & LHV-based reforming efficiency (>82%) observed.
- Degradation rate of <5% observed over 2000 hours.
- Reformer successfully implemented in α-system



<u>CURRENT</u> HYDROGEN GENERATION, DISTRIBUTION, STORAGE, AND DEMONSTRATION









1st Prototype Commercial Fuel Cell Tactical Vehicle

- Obtain soldier feedback within an operational context demonstrating the capabilities of a hydrogen fuel cell powered vehicle
- Use Data and Soldier feedback to shape follow-on fuel cell vehicle efforts

1st Prototype JP-8 Reformer

- 18-30 kg H2 per day
- Skid mounted, forklift, 600 lbs
- Low power requirement during operation (~600W)
- Scalable system design

<u>1st Prototype Tactical Hydrogen Operational Refueler</u> (THOR)

- SAE J2601 700 bar T20 fueling
- Contained within a 20 foot ISO shipping container that can be handled by existing Army trucks
- 54 kg of DOT approved hydrogen storage



NEXT GENERATION



GM FCEV DEVELOPMENT – SILVERADO ZH2 HSS: Hydrogen Gen2 Fuel Cell System – 80kW Storage System Battery Pack 185.3 Electric Drive Unit Drive Unit Power Take-**Ruggedized Frame Front Suspension** Off **Rear Suspension**



SILENT MOBILITY, SILENT WATCH, & EXPORTABLE POWER





Extended Silent Watch Provides 2.5 kw of export power For 24 hours on 4kg of H2 (~4gal JP-8 equivalent)



ZH2 in its Undetected Distance from Objective during Night Ops

"If we can creep up on the enemy and can do it stealthily in our vehicle, we can accomplish our mission more efficiently."

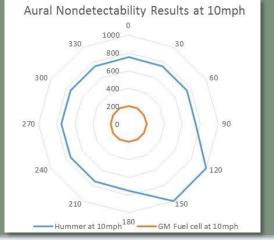
"We can get closer into enemy territory undetected, making our vehicle weapons and call for support more lethal."

Fuel Cells Enable Silent Mobility and Extended Silent Watch



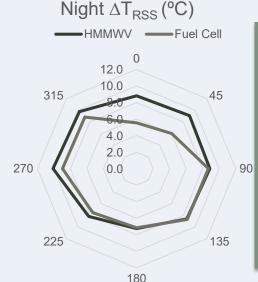
SIGNATURE MANAGEMENT: ACOUSTIC AND THERMAL BENEFITS





By comparing two like vehicle systems (Colorado ZH2 & HMMWV) the fuel cell vehicle has a 75-90% improvement for its acoustic signature.

With an integrated approach, 100m nondetectability at 10mph is achievable



The use of fuel cells and electric drive shows promise to lowering thermal signatures but must be part of an integrated signature design



"If we can get within a 100 meters of the enemy undetected, we take away their ability to call in for airstrike and artillery support" by CPT Traitses 4th ID




FUEL CELL LAB SOFC STACK TESTING





SOFC Testing Equipment:

- 1 Hotbox
- 2 Cathode Gas Heaters
- 1 Anode Gas Heater
- 3 Mass Flow Controllers
- Electrical Load Bank




SOFC Testing Utilities:

- Nitrogen Gas Supply (from outside tank)
- Hydrogen Gas Supply (from tube trailer)
- Air Gas Supply (from building air)
- 208V and 120V Power Inside Fume Hood



FUEL CELL LAB SOFC STACK TESTING





SOFC Equipment:

- Approx. Interior Hotbox Stack Area:
 - 9.6 inch x 9.6 inch x 8.9 inch
- Eight (8) Stack Voltage Taps
 - 3 Cells/Tap, # Expandable
- Five (5) Stack Thermocouples
 - # Expandable
- Seven (7) Gas Heater Thermocouples

♦ ֎ ● H System Error					1
Test Information	Stack Dashboard	Stack Power	Stack Voltage	Stack Temperature	Raw Data
					0
Test Informa	tion:		Program	Controls:	0
SaveLocation					0
%C:\Users\F	uelCell\Desktop\Nexce	ris Test\Data	St:	art Program	0
ProjectNumber	TestOperato				0
G-XXXX	Burye		St	top Program	0
<u></u>					0
StackID Jan 7		-1			0
<u></u>					0
TestCondition		_			0
Great condit	tions				0
					0
					0
00:00:01 D	\ORate				0
			_		0
					0
				Log Entry	0
2					0
					0
					0
					0
					0
					0
					0

Computer Data Recording Capabilities:

- LabView Data Recording Program
- Input Specific Testing Recipes Capability
- Data Recorded:
 - Stack Overall Power
 - Overall Stack Min/Max Voltage
 - Stack Tap Voltages
 - Stack and Gas Temperatures
 - Gas Flow Rates









CONTROL

























RPG ENTRANCE SIDE

























US ARMY APPLICATIONS



Army Vehicles are <u>Heavy</u> and <u>Energy-Intensive</u>

Main Battle Tank (M1A2 SEPV3) Weight: >66 tons →Est. >250 kg H2

Off-Road Heavy Transport (HEMMT, M977…) Weight: >35 tons →Est. >80 kg H2

Family of Medium Tactical Vehicles (M1078...) Weight: >14 tons →Est. >35 kg H2

Joint Light Tactical Vehicle Weight: >7.5 tons →Est. >25 kg H2






Over 30 Platforms weighing up to 100 tons Approximate "extra space" onboard = None Preferred weight change = reduction in weight Acceptable range change = Increase only









M1120 LHS Capacities, no trailers. Corrected for improved fuel consumer efficiency and H2 to JP-8 energy difference. Compression of H2 and fuel consumed by M1120 ignored.



MAGNETOCALORIC HYDROGEN LIQUEFACTION



Magnetocaloric Hydrogen Liquefaction

- Leverage the discoveries and past work from the Fuel Cell Technology Office Project

Investigating potential path forward

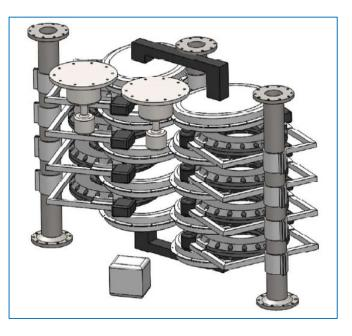
- Reduced cost hydrogen liquefaction hardware
- Reduced energy input requirements

Design Phase (50-100kg/day)

- Multiple stages (3-4)
- 2-3 layers of materials per stage
- Cargo container for transportation

Demonstration Phase (50-100kg/day)

- Build, test, and demonstrate the system
- Identify commercial partners
- Design a 1-2 tonne/day system

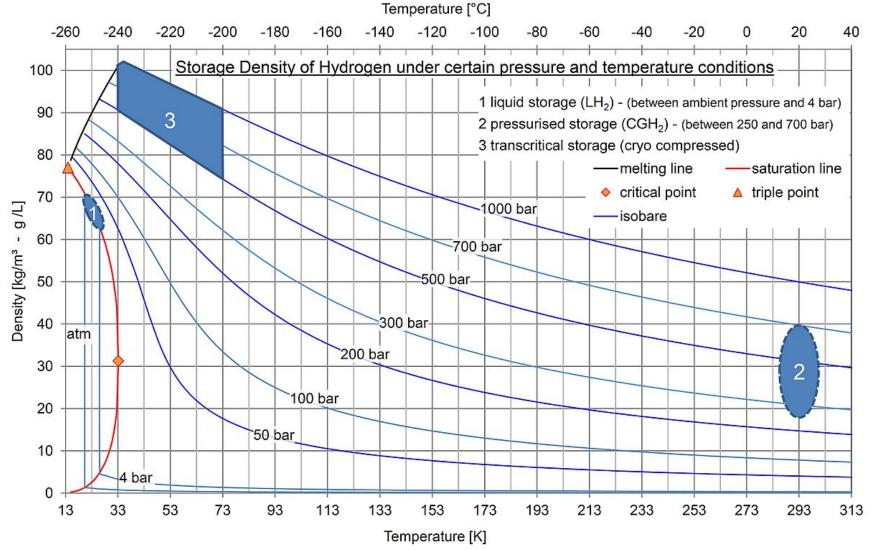






CRYO-COMPRESSED HYDROGEN





By ILK Dresden, Moritz Kuhn - http://www.ilkdresden.de/en/service/research-and-development/project/hydrogen-test-area-at-ilkdresden/, CC BY-SA 4.0, https://commons.wikimedia.org/w/index.php?curid=41458600 APPROVED FOR PUBLIC RELEASE



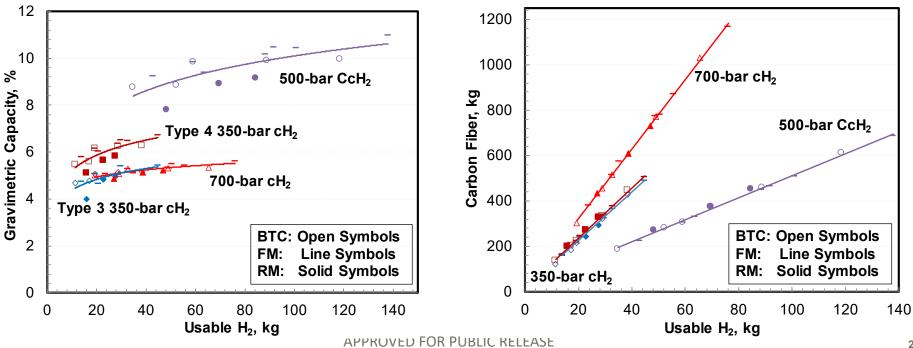
CRYO-COMPRESSED HYDROGEN



			Gravimetric Capacity (%)				
Layout	Tank	Number of	cH ₂ 350-bar		cH ₂ 700-bar	CcH ₂	
	Volume (L)	Tanks	Туре 3	Type 4	Type 4	500 bar	
BTC	246 - 415	2, 3, 4	4.7 - 5.2	5.5 - 6.3	5.0- 5.3	8.8 - 10.0	
FM	301 - 968	2	4.7 - 5.4	5.8 - 6.7	5.1 - 5.6	9.2 - 11.0	
RM	172 - 298	4	4.0 - 5.0	5.1 - 5.8	4.9 - 5.2	7.8 - 9.2	

Ongoing work with Argonne National Lab

- High storage densities
- Low carbon fiber requirements









GVSC's Fuel Cell Technologies team must address a wide range of applications and their support

Heavily leveraging ongoing and future work being done by the Department of Energy

High gravimetric and volumetric solutions are a necessity due to maintaining vehicle capabilities, limited available space, logistics burden.

GVSC believes a multi-prong approach is required as H2 storage matures.



THANK YOU





For more info: Kevin Centeck Fuel Cell Technologies Team

Kevin.s.centeck.civ@mail.mil